

01. Who We Are 03. What We Do 05.
Data and Outreach

**02.** Vision & Mission

**04.**Our History

06.
Contact Us





# Welcome Message Introduction/ Disclosure

Heather Alberda BA CSE CSES

AASECT Certified Sexuality Educator

Past Migrant Health Task Force Chairperson



### About Us

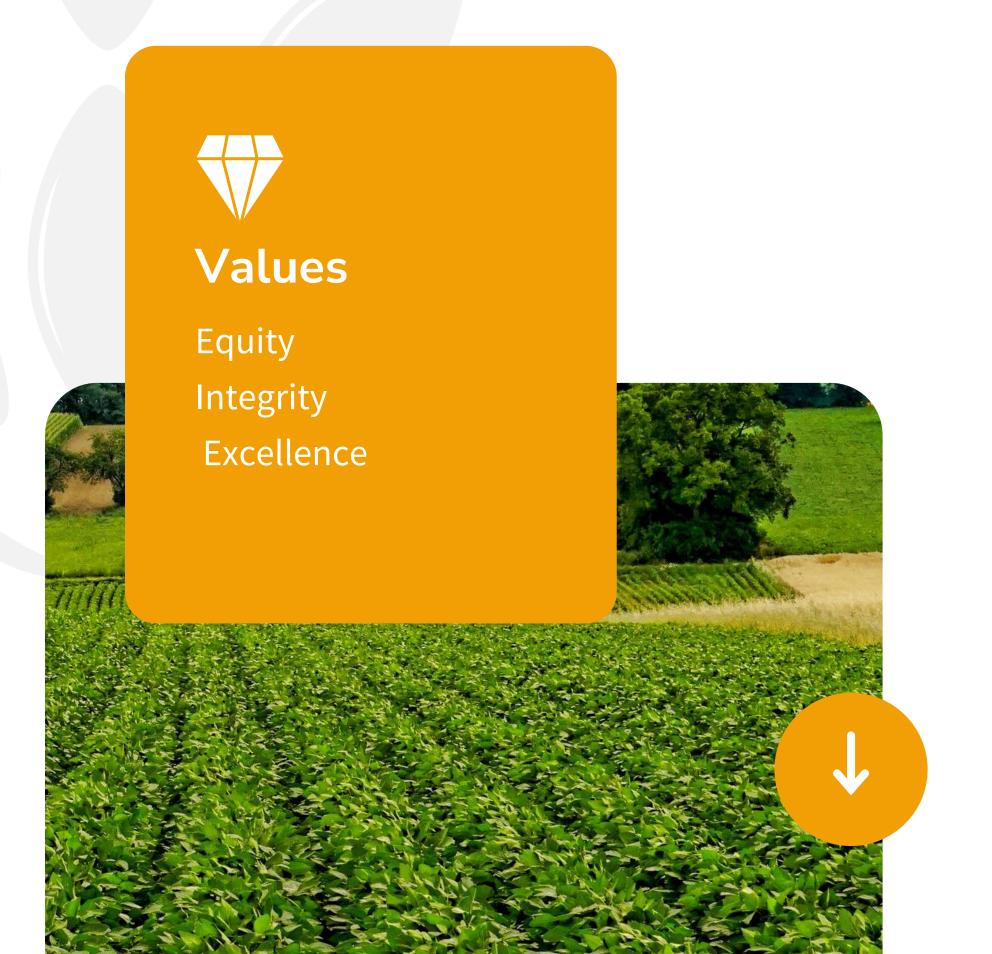
#### Who We Are

Collaboration of agencies, the faith community, and health and human service agencies serving migrant farmworkers and their families.



30

Number of agencies participating in the three year grant.



# Our Vision & Mission




Healthy Migrant Farmworkers



The Ottawa County Migrant Health Taskforce aims to improve the health of Ottawa County's migrant farmworkers by bridging health gaps, improving social determinants of health, and addressing health disparities. Our History

Introduction



01

#### It was the year 2002

Our first attempt(locally) at collecting, analyzing and sharing migrant farmworker data.

02

#### 20 years passed...

The original report sat on a shelf for 20 years enduring many internal moves.

03

#### 3 year Grant

Applied for a Migrant Health Grant Office of Minority Health Awarded - \$42,0000 for 3 years

04

#### Migrant Health Task Force

Faith Community, Growers, Migrant Farmworkers, Health and Human Services Agencies, etc

# Snapshot of Migrant Farmworkers in Ottawa County



**2013** Data

The last year that the State of Michigan collected any form of Migrant Farmworker data.



State of Michigan 49,135

Michigan ranks 5th in the nation for migrant and seasonal farmworkers registered with the state for employment purposes



Ottawa County <13,000

Employed in field agriculture, nursery/greenhouse work, reforestation, farming, and food processing

### 319 Migrant Farmworkers - 18 health related topics

- Year One Data Collection Hired an outside contractor
- Over 100 questions paper/electronic
- Offered in English and Spanish Hired staff to administer the surveys
- Stipend of 30.00 Walmart gift card
- 10 Key Informant interviews



**Gender: Male 47% Female 52%** 

**71%** live in Ottawa County Seasonlly

**52%** have lived here less than 5 years

Race and Ethnicity: 96% Hispanic/86% Mexican

**55%** earn less than \$15,000 a year

Two-thirds (64.9%) have not visited a dentist in the past year to have their teeth cleaned; general population is 22.6%.

64.9%

Two-thirds (68.9%) of migrant farmworkers have no health care coverage, compared to 8.2% of the general population.



Two-thirds (64.8%) of migrant farmworkers have been vaccinated for COVID-19.

64.8%

76.4% personally feel included or welcomed in Ottawa County.

76.4%

29.9% of migrant farmworkers say they could rely on nobody, and 19.6% could rely on only one person.

29.9%

Over half (53.6%) of the migrant farmworkers have used a food pantry to help meet their food needs.

53.6%



About half (47.0%) of migrant farmworkers find it difficult to deal with daily situations because of their limited English skills.

47%


One in nine (11.1%) have experienced discrimination in Ottawa County.

11.1%

40.6% of migrant farmworkers had difficulty understanding written and verbal communication from their health care provider.

40.6%

One-fourth (23.3%) had to forgo a needed doctor visit in the past year due to cost.



# Key Informant Feedback





99

"Although transportation remains a barrier to services, several agencies have worked hard to provide transportation and/or to work with other organizations to coordinate it."





"The Migrant Resource Council (MRC) has been critical to helping coalesce all of the issues in the migrant farmworker community and passing this information on to the agencies and organizations that do the outreach."





99

"Effectively communicating the true value of migrant farmworkers to community members will reduce discrimination and remove many of the barriers to services."









# Strategic Plan

2 years







## Health





## Root Causes

- Cost
- Language/literacy barriers
- Lack of time/work schedule/hours of operation of service providers
- Lack of transportation
- Fear/lack of trust
- Lack of single resource guide
- Not a priority
- Navigation issues
- Qualification issues
- Lack of providers

- Language/literacy barriers
- Lack of time/work schedule/hours of operation of service providers
- Lack of transportation
- Lack of cultural competency
- Lack of connectedness to community
- Lack of support system and related stress
- Stigma
- Racism/discrimination

## Lonelineness

# Access to Fruits/Veggies



## Root Causes

- Cost
- Language/literacy barriers
- Lack of time/work schedule/hours of operation of service providers
- Lack of transportation
- Fear/lack of trust
- Lack of single resource guide
- Lack of education/awareness
- Need for non-food items
- Lack of culturally appropriate food/education
- Lack of storage space
- Stress



- · Limited staff, time, and funding
- Lack of communication/ awareness/central database
- Lack of participation by more groups/organizations
- Need to separate farmworkers from immigrants

### Coordination

### Goals for Years 2 and 3



Improve healthcare coverage and access to services, including dental care and mental health

Address the loneliness and lack of support in the migrant farmworker population

Increase
fruit/vegetable
consumption and
awareness of food
pantry resources

### Goals for Years 2 and 3

Strengthen existing coordination efforts and build new partnerships among agencies and organizations








# Welcome Bags and Resources







#### **YEAR ONE -360 BASKETS**



#### YEAR TWO-800 BAGS



#### 8500 RESOURCE GUIDES



"Good variety of foods both fresh and canned. Will help supplement our meals for the week. Thank you."

#### **Juntos en Grand Haven**

RECOGIDA GRATUITA EN AUTOBÚS 14780 PIERCE ST.



ASISTAN A MISA EN LA IGLESIA **EPISCOPAL DE SAN JUAN A LAS 11:45 AM** 

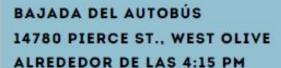


LAVEN LA ROPA GRATIS EN EL CENTRO DE LAVANDERÍA DE LA **IGLESIA DE WATERMARK** 



DISFRUTEN DE UNA COMIDA COMUNITARIA EN LA IGLESIA EPISCOPAL DE SAN JUAN A LA 1:00 PM













**VIAJES GRATUITOS A** 

**TODOS LOS LUGARES** 

INDICADOS

11:15 AM

CADA DOMINGO.

26 DE JUNIO.


3, 10, 17, 24, 31 DE JULIO

7, 14, 21, 28 DE AGOSTO

### **Together in Grand Haven**

#### **10 SUNDAYS**







of surveyed participants said that they felt more connected to the community, knew the area better, met new people, and had access to new places thanks to the program



### Food Distribution



**YEAR ONE -400 BOXES** 



YEAR TWO- 800 BOXES





"Thank you for your generosity in reaching out and blessing so many! After talking with some of the people, I think if we had to do it over again, we would probably have just one night of distribution and have it delivered by the camp."

### Veggie Van







#### YEAR ONE -2,240 LBS



**YEAR TWO- 28,050 LBS** 



1510 FAMILIES



"Good variety of foods both fresh and canned. Will help supplement our meals for the week. Thank you."

### **Dental Services**







#### **YEAR ONE -12 CLEINTS**



#### **648 DENTAL PACKETS**





"One of the biggest challenges was that receiving care meant losing out on work time. While this year's grower allowed migrant farmworkers to miss work to receive dental services, workers may have opted to work and receive pay instead of dental services."

### Lending Libraries/Micopantries

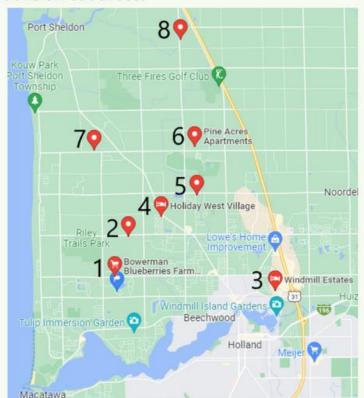
#### West Ottawa Migrant Education Program Lending Libraries

Thank you for helping stock our libraries with books & resources!



#### LOCATIONS:

- 1: Bowerman's Store
- 15793 James St.
- 2: Riley Homes
- 15528 Riley
- 3: Windmill Estates
- 333 E Lakewood Blvd (2 libraries)
- 4: Holiday West
- 3611 Butternut Dr (2 libraries)
- **5: Quincy Homes**
- 3968 142nd (2 libraries)
- 6: Pine Acres
- 5198 Pine Acres Dr
- 7: New Holland Homes
- 16135 New Holland
- 8: Fillmore Homes
- 14050 & 14250 Fillmore (2 libraries)





Find directions to the locations here or at the QR code: bit.ly/W0Libraries

uestions? Contact Pam Schwallier, Director of EL & Bilingual Programs, schwallierpa@westottawa.no

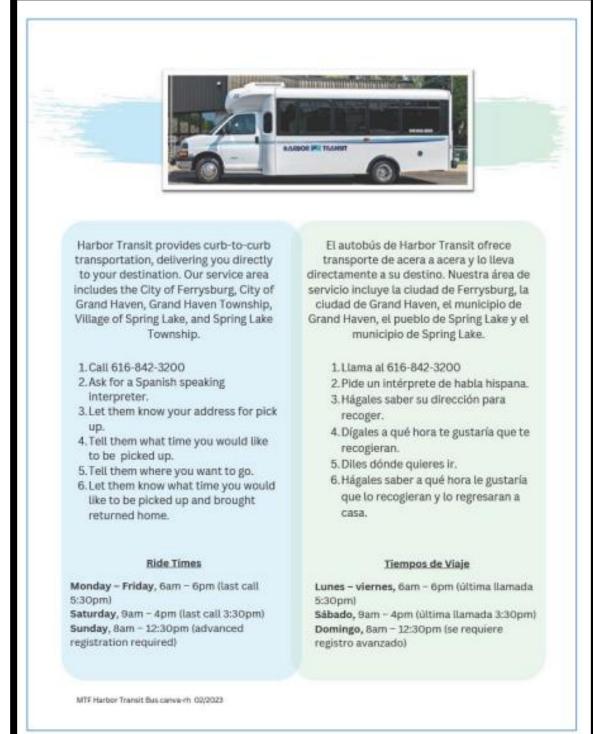




The micro pantries were stocked with personal care items, books, food, and reference materials.

### **Harbor Transit - Grand Haven - Year Two**





The participant who provided feedback in the survey said that they had not used Harbor Transit before receiving the map and instructions. They rated the map and instruction a 4 out of 5 in terms of usefulness. And they said they were "very likely" to use **Harbor Transit again** 

### **Holland Symphony**





Juanita Bocanegra grew up working in the fields in Michigan and Texas with her parents harvesting crops. "So tonight, I have the honor of being able to dedicate a song to my community, to those migrant farmworkers that are so important to this community."

https://www.secondwavemedia.com/lakeshore/features/Judge\_honors\_migrant\_community\_HSO\_c oncert.aspx

# Conclusion-Lessons Learned





99

- Smaller Baskets
- Cuturally appropriate foods
- Collaboration with Growers
- "Nothing for us, without us"







- Collaboration,
   collaboration
- Cultural Competency
- Flexibility
- Point Person





99

- Reaching outside
- Building of relationships
- Moving the needle takes time
- Passion



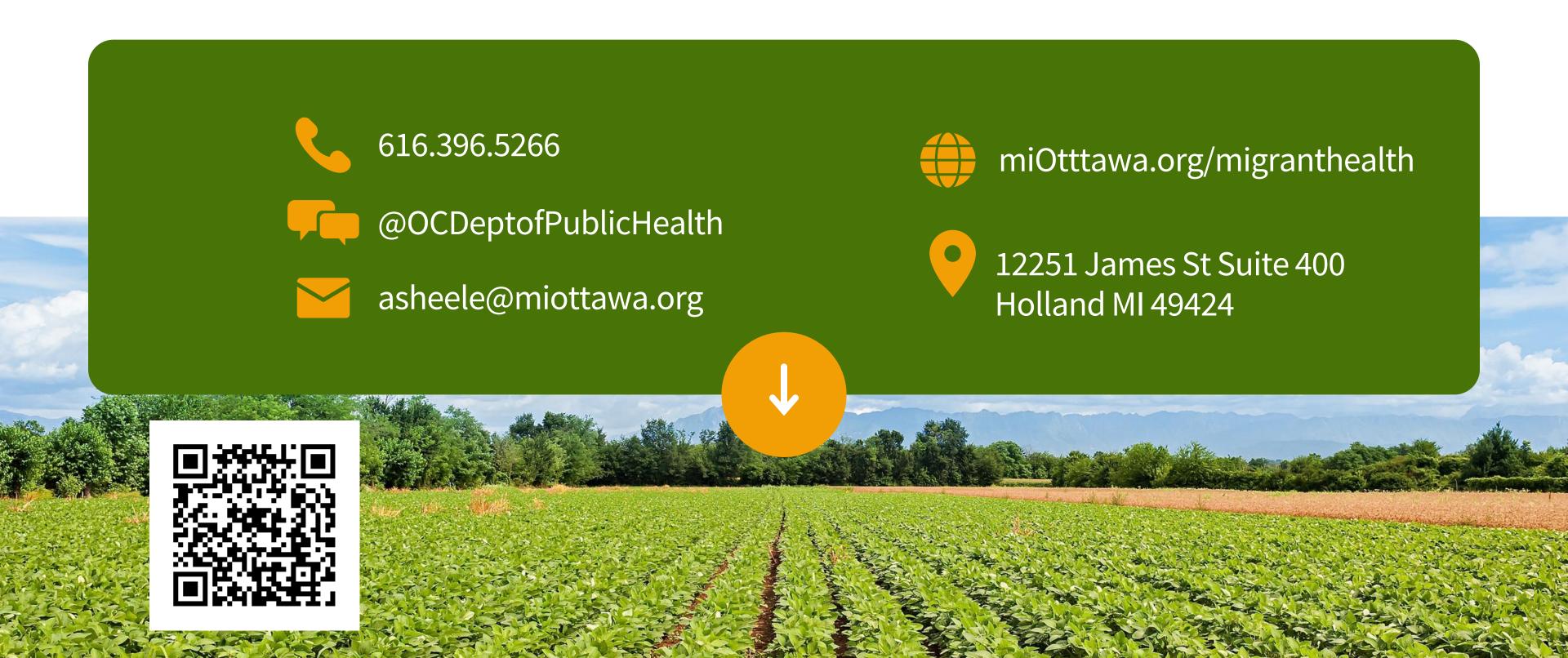
# QUESTIONSPR





### Get Connected With Us

**Contact Information** 





### 

